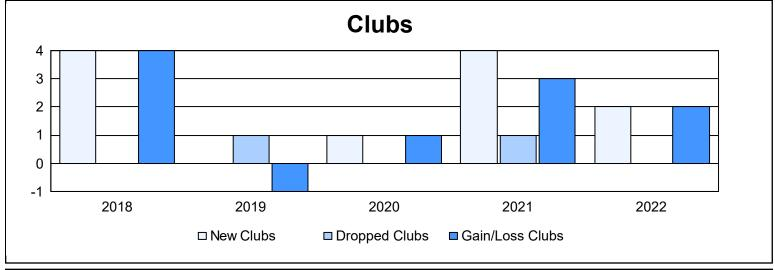
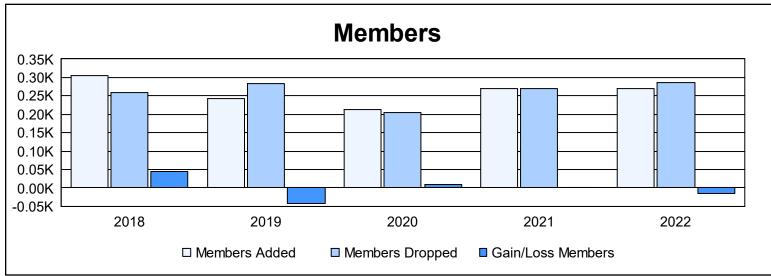
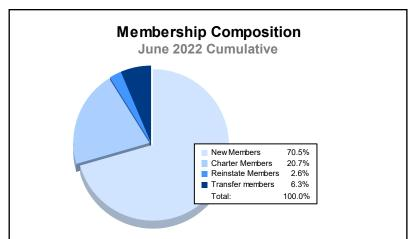
District 108IB1 As of June 2022 Cumulative

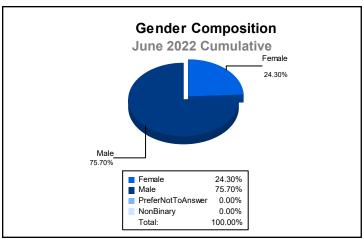
Year	New Clubs	Dropped Clubs	Gain/ Loss Clubs	New Members	Charter Members	Reinstate Members	Transfer Members	Total Member Added	Total Members Dropped	Gain/ Loss Members
2017-2018	4	0	4	199	89	4	12	304	260	44
2018-2019	0	1	-1	204	6	5	27	242	283	-41
2019-2020	1	0	1	151	32	9	22	214	205	9
2020-2021	4	1	3	131	112	10	17	270	269	1
2021-2022	2	0	2	191	56	7	17	271	287	-16
Average	2	0	2	175	59	7	19	260	261	-1





MBR0065 Page 1 of 2 8/10/2022 3:05:35PM





MBR0065 Page 2 of 2 8/10/2022 3:05:35PM